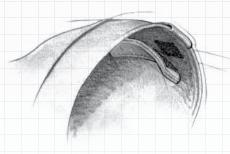


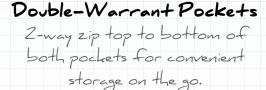
X-Secure Bracing System


These elastic straps secure your body armor in place.



4-Way Stretch Side-Zip Panels

Our built-in stretch fabric maximizes a comfortable and professional look.





Padded shoulder stabilizers provide comfort, easy assembly and proper fit.



Visit HoraceSmall.com for the most current armor manufacturer use approvals.



PRO-OPS™ EXTERNAL BALLISTIC VEST COVER

₩ 🗞 📚 SolarBan **** 😘

This ballistic vest cover is a true testament to the risks you face. It's designed for optimum performance and comfort for the routine patrol to tactical response officer. The Pro-Ops™ External Ballistic Vest Cover utilizes a technical X-Secure™ bracing system with elastic straps that secure the vest cover to the ballistic armor. The shoulders are reinforced with cushioned shoulder stabilizers that open to provide easy assembly and proper fit. 4-way stretch side-zip panels allow for a comfortable, professional fit. A two-way zipper gives easy one-motion access to the vest cover interior double-warrant pockets. You'll also find an external badge tab, a utility tab, two hook-and-loop closure external chest pockets, and a pencil stall to keep items organized.

PRO-OPS™ EXTERNAL BALLISTIC VEST COVER ®

4.5 oz. PSY // 7.5 oz. PLY, Tropical Weave 100% Polyester with VISA® Finish Side Panels: 84% Nylon / 16% Spandex, 4 oz. PSY

	UNISEX				
COLOR	SH, RG, LN: XS-4XL				
DARK NAVY	HS3537				

Country of Origin: Imported

ELASTIC VEST CLIP (For use with External Ballistic Vest Cover)

COLOR	UNISEX
BLACK	HS71BK


Country of Origin: Imported



PRO-OPS™

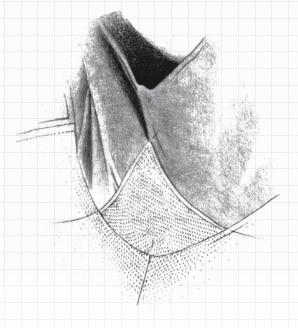
EXTERNAL BALLISTIC VEST COVER





Utility Tab & Exact Color Match

Keep equipment clipped close on the Utility Tab. Stay cool with our mesh fabric while color matching exactly to our Pro-Ops External Ballistic Vest Cover.



Triangle Underarm Gusset

Enables mobility, while mesh fabric maximizes breathability.



PRO-OPS™ UNIFORM BASE LAYER

₩ SolarBan

While it presents a professional appearance on its own, our newly designed Pro-Ops- Uniform Base Layer wears comfortably and pairs perfectly under our Pro-Ops- External Ballistic Vest Cover. The top half of the base layer is the same fabric as our vest cover which allows for an exact color match. To support the unpredictable nature of your job-it's constructed of performance mesh material with superior breathability and moisture-wicking properties to help keep you drier and more comfortable during every level of activity. Handy reinforced utility tab placed at the base of the placket for items needed nearby at all times and wire access in both side seams. The Pro-Ops- Uniform Base Layer's fundamental duty is to keep you at top performance.

LONG SLEEVE	SHORT SLEEVE
XS-4XL, 32/33, 34/35, 36/37	XS-4XL
HS5537	HS5538

Country of Origin: Imported

SIZE CHARTS

PRO-OPS™ EXTERNAL BALLISTIC VEST COVER

Body Measurement Chest Without Armor	28.5" - 32"	32.5" - 36"	36.5" - 40"	40.5" - 44"	44.5" - 48"	48.5" - 52"	52.5" - 56"	56.5" - 60"
PRO-OPS VEST SIZE	XS	S	М	L	XL	2XL	3XL	4XL
Body Measurement Center Front Without Armor								
14.5"	S	S						
14.75"	S	S	S	S				
15"	R	S	S	S				
15.25"	R	R	S	S				
15.5"	R	R	R	S				
15.75"	R	R	R	R	R			
16"		R	R	R	R	R		
16.25"			R	R	R	R		
16.5"			LN	LN	R	R	R	R
16.75"			LN	LN	LN	R	R	R
17"			LN	LN	LN	LN	R	R
17.25"			LN	LN	LN	LN	R	R
17.5"			LN	LN	LN	LN	LN	R
17.75"				LN	LN	LN	LN	R
18"						LN	LN	LN
18.25"						LN	LN	LN
18.5"							LN	LN

PRO-OPS™ UNIFORM BASE LAYER

	XS	S	М	L	XL	2XL	3XL	4XL	
32/33	•	•	•	•	•				
34/35	•	•	•	•	•	•	•	•	
36/37			•	•	•	•	•	•	

ASSEMBLY INSTRUCTIONS



Unzip the sides of the Pro-Ops™ External Ballistic Vest Cover and lay it open on a flat surface. Fit your armor to your body by putting it on and adjusting the shoulder straps to the length of your liking.



Remove the armor, keeping the shoulder straps secured and place the armor flat on top of the Pro-Ops™ External Ballistic Vest Cover.



Secure the armor inside the Vest Cover by lifting up the elastic straps of the Horace Small X-Secure System on both the front and back panels.



Then secure the shoulder straps of the body armor with the padded shoulder strap stabilizers.



Now that the armor is secured inside the Pro-Ops™ External Ballistic Vest Cover, put the entire system on and secure the armor to your body.



Then, zip each side of the 4-way stretch side panels of the Pro-Ops™ External Ballistic Vest Cover, for a custom, comfortable fit.

